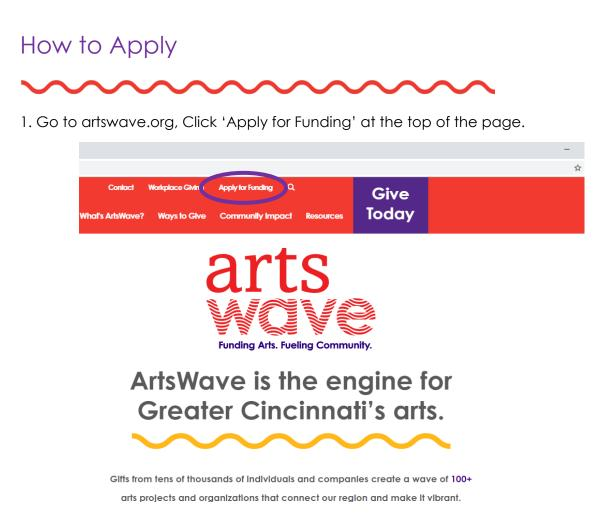




Submittable How-To Applicant Handbook

On October 1st, 2019, ArtsWave began the launch of its new grantmaking software system, Submittable. This handbook will serve as a quick how-to guide, outlining each step of the application process.



2. Select the grant program to which you would like to apply to, and click on the link to apply within the details section. You will then be directed to the online Submittable portal to complete your application.

	⊜ C Search						rtswave.org/apply-for-funding	aw https://www.art
pply For Funding 🛛 🗙 📑		Pages		Ø Dashboard	House Party Invitation List-10-	19 Catalyzing Impact Wor 🩆 Impact - Home	-	Grantmaking Login
						9%20Young%20Prof 🗃 StratusLive 🤗 Eventbrite - Mar	<u> </u>	M monday - Danielle Martii
Give		Funding Q	App	Workplace Giving	Conlact	S	a	
oday	Resources	nity Impact	Co	Ways to Give	What's ArtsWave	IVe	Y	
						ave Pride	лик А	
ay appeal	periences the	ive arts ex	ate ir	orate, and cr	ogram is to promote, cele	rpose of the ArtsWave Pride Grant Pr	Tr	
eritage	arts or culture	unding for	provi	ide grants wil	IA community. ArtWave F	ave relevance to the broader LGBTG	to	
	s.	igh the art	unity 1	clusive comm	on as a welcoming and ir	s that advance Cincinnati's reputati	p	
		,	ipplic	/pride-grant-	table.com/submit/14500	ere to apply: https://artswave.subml	C	
				ilines.	mation on upcoming dea	back in early fail 2019 for more infor	с	
						Professionals Grant Program	Ŷ	
gramming	ell as existing	ning, as w	progr	oment of new	ing to support the develo	ve YP grants provide both seed func	A	
sionals to	of young pr	donation	ble b	re made poss	ing professionals. Grants o	emonstrated impact in engaging you	W	
						9 ArtsWave Community Campaign.	tr	
ext cycle	mation on th	more info	ıg 202	c back in sprir	has passed. Please chec	adline to submit FY20 Letters of Intent	IT	
						ts.	0	

3. After reviewing the application guidelines, log-in to your account to complete your application. For new users, select 'Create your account' to access the portal.

Contact A	rtsWave	
krista.bond	10 I I I I I I I I I I I I I I I I I I I	ected to Krista Bondi, Interim Grants Manager, at 8 or Danielle Martin, Grants Coordinator, at 1126.
	Create Your Account	Have An Account? Sign In

Powered by Submittable 0 © 2019

Creating your Account

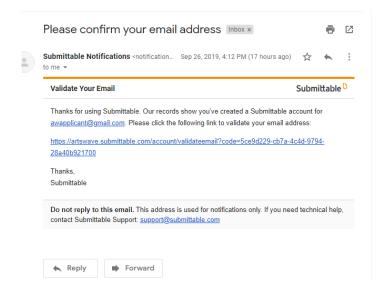


1. Create an account by entering your e-mail, desired password, first and last name. We recommend sharing one login account e-mail for your organization to be used for future applications, grant requirements and communications.

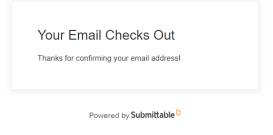
arts			
WOV			
Funding Arts. Fueling Cor	nmunity.		
	Sign Up	Sign In	
	Email		
	Password		
	First name	Last name	
		Sign Up	

2. You will receive an e-mail shortly after creating your account requesting that you validate your e-mail address. Click on the link within the e-mail to validate your e-mail.

Note: You will still be able to proceed with completing your application after creating an account and will have the option to validate your e-mail **after** your submission. Continue to next step.



You will receive a notification confirming your e-mail has been validated.



Completing your Application



1. Complete all required fields of the application with all relevant information.


→ C	tswave.submittable.com/submit/145008/pride-grant-application	☆	A
ORGANIZAT	ION INFORMATION		
Organizatior	Name *		
Street Addre	'SS *		
			<i>li</i>
	Limit 150 words		ſŧ
City *	Limit 150 words		ſ
City *	Limit 150 words		1
City *	Limit 150 words		
City *	Limit 150 words		æ
City *	Limit 150 words		

You will have the option to save a draft of your application and return to complete at any time prior to the application deadline.

2. When you are ready to submit, select 'Apply'.

Forms	× Apply For Funding	×	D ArtsWave Applications Manager - ×	+	-		×
→ C 🖷	artswave.submittable.com/submit/145008/prid	e-grant-a	pplication		\$	۸	:
Last Name	*						
Title *							
E-mail *							
E-mail							
	Apply			Save Draft			
	, data)						
7 Technical H	elp I Privacy Policy		1	owered by Submittabl	le ^D c	2019	

3. You will receive a message stating that your application has been submitted successfully.

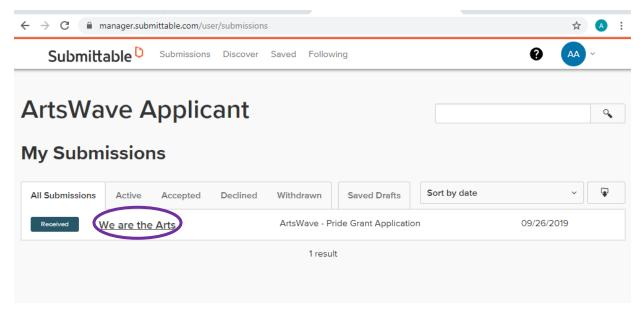


Return to ArtsWave →

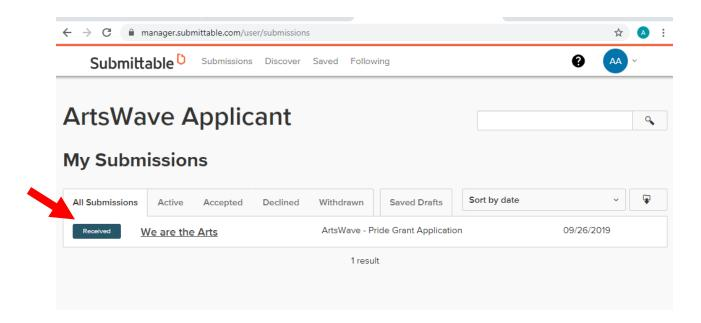
Checking on the Status of your Application



1. You may log-in to check on the status of your application anytime. Upon logging-in after a submission, your portal will display as pictured below.



2. Your application status will always display within the submissions tab to the left of your application.



Received Status- Submission has been received

In-Progress- Application is currently under review

Accepted- Application Approved

Declined-Application Denied

Complete- All grant requirements have been fulfilled. Grant is now considered closed.

3. Click on your organization link to view full details of your application. Here, you will be able to review all activity regarding your applications, including email communications.

ACTIVITY	MESSAGES	CONTENT	
		Submission response sent to you. Email: Dear ArtsWave Applicant, Thank you for applying! We have received your submission and look forward to reviewing it. Sincerely, ArtsWave Impact Team	09/26/2019 (17 hours ago)
	6	Submitted by you.	09/26/2019 (17 hours ago)

4. Within the messages tab, you will be able to see all communications. You will also be able to directly message any member of the Impact team within this tab.

ACTIVITY	MESSAGES	CONTENT	FORMS				Down	load	l <u>Rem</u>
	\frown								
Q	New Message								
	From: ArtsWave	-11					3 hou	rs ago	
			n has been addec	d to your account					
	Please log in usin artswave.submitte	-	v to complete you	ur requirement for	m.				
							S Rep	oly	
F	From: ArtsWave						3 hou	rs ago	
	Fo: ArtsWave App Subject: Update (tion to ArtsWave's	s Pride Grant Prog	gram				

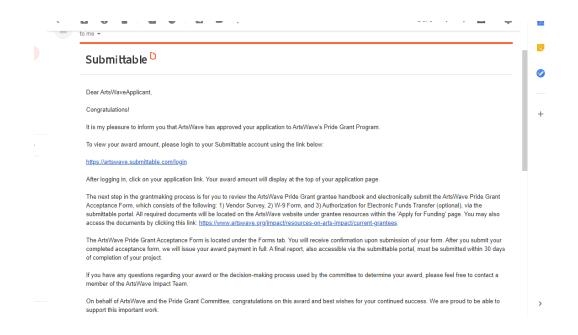
5. Within the content tab, you will be able to see all of the contents of your application.

ACTIVITY MESSAGES CONTENT FORMS	Download Remove
ORGANIZATION INFORMATION	
n/a	
Organization Name	
We are the Arts	
Street Address	
20 E. Central Parkway	
City	
Cincinnati	
State	
OH	

Application Approval



1. Once an application has been approved, you will receive an approval email notification.



2. Log-in to your Submittable account to view the award amount and complete any additional forms/requirements. The award amount will be displayed at the top of your application.

manager.submittable.com/user/submissions/140.	3901#page-form-14	033901			
Submittable Submissions Discove	r Saved Follow	ing			
Accep ✓ 9/27	/2019	We are th		= Grant Application on 09/26/2019 (23 hours ago)	
ACTIVIT	Y MESSAGES	CONTENT	FORMS	Download Remo	ive
	Amount Funded \$6,000				
	ORGANIZATION IN	FORMATION			
	n/a				
	Organization Name				

Additional Forms and Requirements



1. After your application has been approved, you will need to complete a grant acceptance form before funds can be distributed. The grant acceptance form will include acceptance and aknowledgement of guidelines within the grantee handbook and attachments of the organization's 1.) W-9 form, 2.) Vendor Survey and 3.) EFT (Electronic Funds Transfer) form (optional). You may access the requirement form within the forms tab on your submissions page.

ACTIVITY MESSAGES CON	TEN	Download Rems
Grant Acce Pending	otance	Open

2. Payments are typically distributed on the 5th and 20th of the month in alignment with ArtsWave payment schedule.

Contact Resources

Submittable Support support@submittable.com

ArtsWave Impact Team

Impact@artswave.org